

## LM 44 Digital Audio System Processor



### **Features**

- ► Configurable Lake® Processor
  - ► Mesa Mode (System EQ Processor 4-in/4-out)
  - ► Contour Mode (Loudspeaker Processor 2-in/6-out)
  - ► Raised Cosine Equalization™
  - ► Linear phase and Classic crossovers
  - LimiterMax™ peak and RMS limiters
  - ► Maximum available delay of 2 seconds
- Audio Inputs and Outputs
  - ► 4-in / 4-out Analog with Iso-Float<sup>™</sup> ground isolation
  - ► Digital AES3 8-in/8-out
  - Gigabit dual redundant Dante<sup>™</sup> by Audinate<sup>®</sup> audio networking

- ► Full control via Lake Controller software application
- ► Software configurable GPIO
- Front Panel
  - ► Daylight-readable display
  - ► Dedicated Module Input and Output LED Metering
  - ► Dedicated Module Input and Output mute buttons with LED
  - Dynamic buttons and rotary encoder for parameter adjustment
- ► Performance
  - ► High quality A/D and D/A 24-bit conversion
  - ▶ 96 kHz internal sampling frequency
  - ► 32-bit floating point internal data path

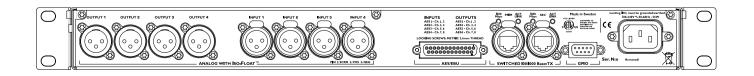
# **Technology Overview**

The LM 44 is a powerful, full-featured digital audio processor based on the highly acclaimed Lake Processing technology. As its name suggests, LM 44 features 4-in / 4-out analog configuration, while also accommodating 8-in/8-out AES3 and 4-in/8-out Dante digital audio transport. The LM 44 benefits from the latest implementation of Lake's iconic 'Mesa EQ' configuration, utilising 4 Mesa modules, each with an independent input mixer and output signal processing chain.

With this configuration, the LM 44 is ideally suited for a wider range of applications, including as a mix-matrix and full system EQ when sitting between a mixer and virtually any high-end performance loudspeaker system. Other possible assignments include switching between consoles on large events, inserted EQ for monitor systems, FOH-to-stage digital transmission, line driver for self-powered systems, and as a Dante break-in/break-out box.

With its flexible 4  $\times$  4 input configuration, one or more LM 44 units can replace the now-discontinued Dolby Lake Processor in most applications. It also offers a cost-effective, scalable alternative to other larger and more expensive processors in situations when only a 4  $\times$  4 analog I/O configuration is required, or when multiple 4  $\times$  4 configurations are needed.

Additionally, LM 44 can be operated in Contour mode configuration (two Contour modules) allowing for utilization as a loudspeaker crossover processor, much like the intended operation of LM 26. Inputs that are not routed to the processing modules (in each mode) may be passed through to the output router. As with the LM 26, all three signal types – Dante, AES and analog – are maintained simultaneously, with user-prioritised automatic failover and extra redundancy, eliminating single point of failure.



### LM 44: Highlights



#### 

### **Display Meter View:**

The default view of the daylight-readable display provides Module I/O gain and limiter gain reduction meters along with associated frame, module and channel labels; an alternate I/O Status View provides a summary of input configuration with easy access to input mutes, digital clock status and input level metering. A dedicated LED indicates various faults or warnings.

### **Powerful Matrix Router:**

The LM 44 provides a powerful output routing matrix via the front panel. This matrix, similar to the Lake Controller, allows any input or module output to be routed to the analog or digital outputs. This allows easy configuration of I/O routing, without the need for a connected PC - convenient and practical.





#### Module I/O Levels and Dedicated Mute Buttons:

This section is dedicated to the Module input and output signals. The inputs and outputs are separated by a white marker. The meter segments for each channel indicate clipping (red); -2 dB (yellow); and -6, -12, -60 dB (green). The dedicated MUTE button is either RED (muted), WHITE (unmuted) or UNLIT (unused).

#### **Intuitive Parameter Adjustment:**

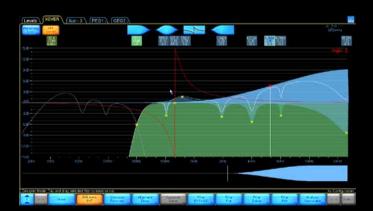
Parameters are adjustable using six dynamic function buttons and a rotary encoder. A user-editable parameter is identified with an illuminated button or encoder, providing intuitive navigation and control. Parameters can be adjusted in small increments and simultaneous multiple-parameter adjustment is also available.

#### Lake Controller Software:

The Lake Controller and associated applications, including Firmware Update and Preset Manager Utilities, form a powerful suite of software enabling detailed control and management of Lake Processor networks. The Lake Controller enables adjustment of all LM 44 parameters, including gain, delay, limiters, EQ, crossovers and all I/O configuration and routing.

Installed on a wireless touch-screen Tablet PC, the Lake Controller can be used to group processors together for simultaneous control from any location in the venue. The included Lake Analyzer Bridge provides a real-time interface with Smaart Live 5.4 and Live Capture Light/Pro, providing direct audio analysis and measurement feedback within the Lake Controller.





### One Lake Controller for all Lake products:

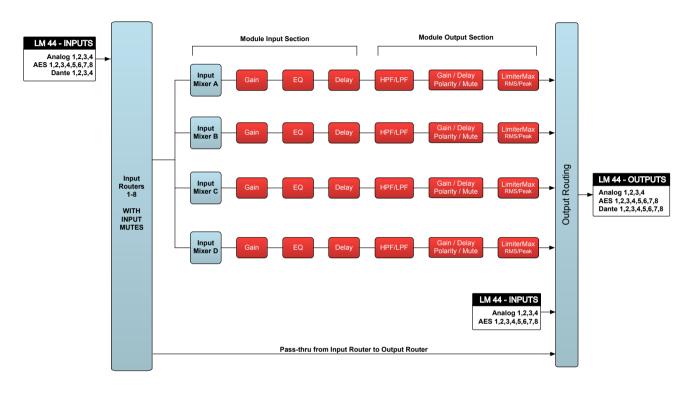
The LM 44 integrates into the Lake Controller software, alongside LM 26, PLM Series devices, Dolby Lake Processors, and all other legacy Lake devices. New Lake Controller functionality provides LM Series-specific routing features, GPIO configuration and combined PLM and LM Series global power control and event log.

# LM 44: System EQ or loudspeaker crossover processor

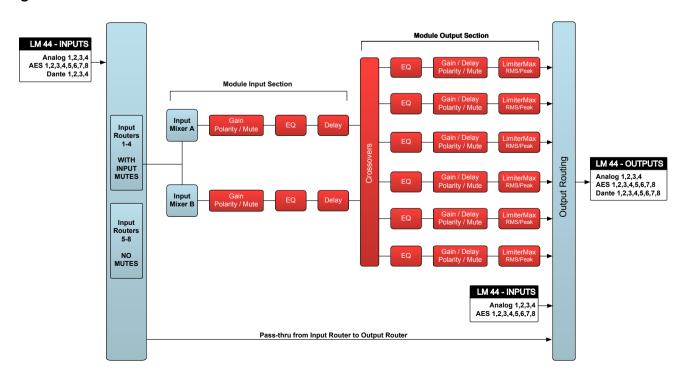
The LM 44 provides all the popular features found in legacy Lake Processors, including Mesa EQ filters, Linear Phase crossovers, AES3 connectivity, analog I/O with Iso-Float and Dante digital audio. In addition, this flagship Lake Processor range includes dual redundant Dante networking, GPIO connectivity, and new routing capabilities with dedicated pass-thru input routers to provide true Dante break-in and failover functionality.

The processor can be software-configured to operate in Mesa mode (4-channel System Processor) or Contour mode (Loudspeaker Crossover). A total of eight input routers can be independently configured with up to four input failover priority settings. Also the output of any of these eight input routers can also be patched directly to any analog, AES3 or Dante output without using any of the valuable Module processing channels.

### Signal Flow for Lake LM 44 in Mesa Mode:



### Signal Flow for Lake LM 44 in Contour Mode:



Specifications: LM	
	Lake features
	Module configuration
	Processing channels
	Input routers
	Module Input mixer
	Input processing
	Output processing
	Features
	Limiters
	SuperModule compatible
	Audio Performance

2 Contour or 4 Mesa modules 6 in Contour mode, 4 in Mesa mode

8 input routers with 4 priorities in each, seamless failover to lower priorities 4 ch. for Contour, 8 ch. for Mesa-modules. Mix any ratio between all input routers.

Parameteric EQ with Mesa and Ideal Graphic equalizers, both utilizing Raised Cosine algorithms

Linear phase or Classic crossovers, Parametric EQ, shelving and all-pass filters Delay, Mute, Phase, Gain etc.

LimiterMax with Peak and RMS limiter. Configurable MaxRMSI evel. MaxRMSCorner. MaxRMSAttack.

MaxRMSRelease and MaxPeakLevel

Conversion resolution 24-bit Internal sample rate 96 kHz 32-bit floating point Internal data path

Product propagation delay Best case (AES synchronous 96 kHz to AES synchronous 96 kHz via module) 0.872 ms

Analog (Analog in to Analog out via module) 1.036 ms
Pass thru (Analog in to AES synchronous 96 kHz bypassing DSP 0.143 ms Maximum available user delay

Analog Inputs and Outputs 4 inputs, 4 outputs Frequency Response, analog-to-digital Frequency Response, digital-to-analog +/-0.1 dB, 20 Hz to 20 kHz +/-0.1 dB, 20 Hz to 20 kHz THD+Noise, Inputs
THD+Noise, Outputs 0.00024% typical at 1 kHz 0.00037% typical at 1 kHz Dynamic Range, Inputs

Dynamic Range, Outputs 116 dB

115 dB Input Impedance
Output Impedance 20 kOhm balanced, 10 kOhm unbalanced 50 ohm

Maximum Input level
Input Sensitivity - settings for digital full-scale +26 dBu +12 dBu, +26 dBu +21 dBu Maximum Output level Crosstalk, Inputs -98 dB, 20 Hz to 20 kHz Crosstalk, Outputs
Common Mode Rejection Ratio (CMRR) -98 dB, 20 Hz to 20 kHz >70 dB, 20 Hz to 20 kHz

AES3/EBU (sample rate converters available as desired)

Inputs and Outputs
Supported sample rates 8 inputs, 8 outputs 44.1 kHz, 48 kHz, 88.2 kHz, 96 kHz, 176.4 kHz, 192 kHz (I/O individually selectable) Supported resolutions THD+Noise Up to 24-bit 0.00002 % at 96 kHz and 0.00006 % at 44.1 kHz sample rate

Dynamic Range Base48 -140 dBFS, Base44 -125 dBFS

Clocking Clock selection

Manual or automatic according to priority scheme Oscillator type / Synchronization High quality VCXO clock can provide Dante master clock or slave. Automatic synchronization with Dante network Base48

2 (Primary and SRC) Clock accuracy < + 7 ppm

Dante (Audio Network)

Inputs and Outputs 4 inputs, 8 outputs Supported sample rates 48 kHz. 96 kHz

Support redundant paths
Receiver latency Glitch-free Dual Redundant Dante using two Ethernet networks

0.5 ms, 0.8 ms, 1.3 ms, 4 ms

GPIO

2 General Purpose Inputs (GPI) supporting external contact closure 2 General Purpose Outputs (GPO) with internal contact closure Inputs Outputs

Software configurable input control
Software configurable output indication Standby state, Mute state, Dual preset recall Standby state, Mute state, Faults, Ready

Device presets

Frame presets 100

Power requirements Nominal Voltage

100-240 VAC Operating Voltage
Power consumption 70-265 VAC

Front panel interface

30 W maximum

Mute access Menu Status indication

Display Meters Daylight readable monochrome (128 x 64) LED for signal level and clip indicators per channel Dedicated Mute button and LED indication per processing channel Intuitive and powerful user interface with soft keys LED Fault and Warning indication and detailed description on display Single/multiple parameter edits with rotary encoder Parameter Adjustment

Back Panel Interface

Analog Inputs and Outputs AES Inputs and Outputs 4 + 4 XLR DB-25, with selectable termination

Ethernet Auto 100/1000, Auto uplink, 2 x Neutrik etherCON RJ45 connectors

GPIO DB-9

Detachable locking 3-pin IEC
Via Ethernet for Lake Controller software, or DLM (the 3rd party protocol) Control and monitoring interface

Dimensions (W/H/D) 483 mm (19"), 44 mm (1 U), 290 mm (11.5")

Weight Finish 5 Kg (11 lbs.) Black painted steel chassis with cast alumimum handles

CE, ANSI/UL 60065 (ETL), CSA C22.2 NO. 60065, FCC Approvals

Warranty 3 years, components and factory workmanship; see full warranty statement

Specifications subject to change without notice



INTERNATIONAL CONTACT - INFO@LAKEPROCESSING.COM | NORTH & SOUTH AMERICA CONTACT - INFO@TCG-AMERICAS COM - WWW.LAKEPROCESSING.COM